
So You Bought a New Car: A Comprehensive Guide to Owning and Caring for Your Vehicle



So You Bought A New Car!: How To Deal With Your Auto Dealership's Service Department by Larry Krieger

🚖 🚖 🚖 🚖 4.8 out of 5		
Language	: English	
File size	: 778 KB	
Text-to-Speech	: Enabled	
Screen Reader	: Supported	
Enhanced typeset	tting: Enabled	
Word Wise	: Enabled	
Print length	: 22 pages	
Lending	: Enabled	



Congratulations! You've just Free Downloadd a new car, and you're excited to get behind the wheel. But before you hit the open road, there are a few things you need to know about owning and caring for your new vehicle.

This comprehensive guide will cover everything you need to know, from basic maintenance to troubleshooting common problems. We'll also provide you with tips on how to keep your car looking its best and running smoothly for years to come.

Basic Maintenance

The first step to owning a new car is to keep up with basic maintenance. This includes:

- Regular oil changes: Oil is the lifeblood of your engine, and it's important to change it regularly to keep your car running smoothly. Most manufacturers recommend changing your oil every 5,000 to 7,500 miles.
- Tire rotations: Tire rotations help to ensure that your tires wear evenly, which can extend their lifespan. Most manufacturers recommend rotating your tires every 5,000 to 7,500 miles.
- Brake inspections: Your brakes are one of the most important safety features on your car, so it's important to have them inspected regularly. Most manufacturers recommend having your brakes inspected every 10,000 to 15,000 miles.
- Battery checks: Your battery is responsible for starting your car, so it's important to have it checked regularly. Most manufacturers recommend having your battery checked every 10,000 to 15,000 miles.

In addition to these regular maintenance items, you should also check your car's owner's manual for specific maintenance recommendations for your make and model.

Troubleshooting Common Problems

Even with regular maintenance, your car may experience problems from time to time. Here are some of the most common problems and how to troubleshoot them:

 Dead battery: If your car won't start, the first thing to check is the battery. If the battery is dead, you can jump-start it using another car or a portable jump-starter. If the battery is still dead, it may need to be replaced.

- Flat tire: If you have a flat tire, you can replace it with the spare tire that came with your car. If you don't have a spare tire, you can call roadside assistance.
- Overheating engine: If your car's engine is overheating, pull over to the side of the road and turn off the engine. Let the engine cool down for a few minutes, then check the coolant level. If the coolant level is low, add more coolant and start the engine. If the engine is still overheating, call roadside assistance.
- Brake problems: If you have any problems with your brakes, it's important to have them inspected by a mechanic as soon as possible.
 Brake problems can be dangerous, so it's important to get them fixed right away.

If you experience any other problems with your car, consult the owner's manual or call roadside assistance.

Tips for Keeping Your Car Looking Its Best

In addition to keeping your car running smoothly, you also want to keep it looking its best. Here are a few tips:


- Wash your car regularly: Washing your car will help to remove dirt and grime, which can damage the paint. It's especially important to wash your car after it has been exposed to rain or snow.
- Wax your car regularly: Waxing your car will help to protect the paint from the elements and keep it looking shiny.

- Vacuum your car regularly: Vacuuming your car will help to remove dirt and debris from the interior. It's also a good way to prevent stains from setting in.
- Protect your car from the sun: The sun's UV rays can damage the paint and interior of your car. Use a car cover or park your car in a shaded area when possible.

By following these tips, you can keep your car looking its best for years to come.

Owning a new car is a great responsibility, but it's also a lot of fun. By following the tips in this guide, you can keep your car running smoothly and looking its best for years to come.


So what are you waiting for? Get behind the wheel and enjoy your new ride!



So You Bought A New Car!: How To Deal With Your Auto Dealership's Service Department by Larry Krieger


		-
★ ★ ★ ★ ★ 4.8 c	כו	ut of 5
Language	;	English
File size	;	778 KB
Text-to-Speech	;	Enabled
Screen Reader	:	Supported
Enhanced typesetting	:	Enabled
Word Wise	:	Enabled
Print length	:	22 pages
Lending	:	Enabled





Unleash the Adventure: Family Fun in the Black Hills

Nestled amidst the rolling hills and towering rock formations of South Dakota, the Black Hills beckon families to embark on an extraordinary vacation filled with...



Unleashing Peak Business Performance: A Journey of Transformation

In today's rapidly evolving business landscape, organizations are constantly striving to achieve optimal performance and stay ahead of the competition. However, achieving...